



New AT300 TOW

The New AT300 TOW is simple and easy to use offering towing capabilities of up to 6,600 lb. A single operator can safely maneuver and connect securely to any load in seconds without the need for an operator license.

Ergonomically designed, the AT300 TOW improves both safety and efficiency across a number of working environments and terrains.

With the addition of anti-slip, puncture-proof tires and automatic tiller cut off, the AT300 TOW maximizes operator safety at all times and the interchangeable battery ensures the machine is available for use 24/7.

The AT300's optional switchable steering mode allows a single operator to change from a fixed steering position; which can be used for maneuvering larger, heavier loads, to direct steering, giving full control and maneuverability via the tiller arm to move connected loads through space restricted areas.

Attaching to any load up to 6,600 lb with a draw bar, towing eye or ball hitch fitting is easy thanks to the AT300 TOW's coupling crawl function. This allows the operator to move the machine slowly and connect simultaneously.

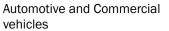
To see how the new and improved AT300 TOW can help improve your safety and efficiency, why not get in touch for more information or for a quotation.

<h2 class="h4">Key Features</h2>

Industries

Suitable for use in a wide range of applications and sectors







Healthcare



Manufacturing and Assembly



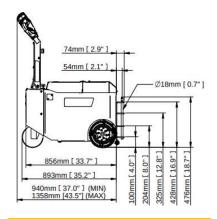
Healthcare

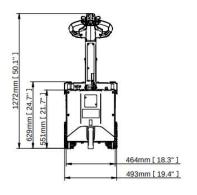
KeyBenefits

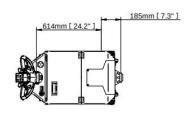
1 year full guarantee

- · Pull any load safely up to 6,600 lbs
- Interchangeable battery for 24/7 operation
- Attach loads with a draw bar, towing eye or ball hitch
- Tiller arm release automatic braking system
- Switchable steering mode
- Variable speed control
- Fully customisable and bespoke couplings

ProductDimensions







SafetyFeatures

See our website for full technical details



Automatic cut off as tiller arm returns to vertical



Anti-crush button




Emergency stop button



Warning horn

MaxLoadWeight

See our website for full technical details





*"Maximum load weight" is only a recommendation that we arrive at by estimating rolling resistance. Your environment and wheel type may affect this figure which is why we carry out a detailed technical evaluation on every project. All of our calculations include a "safe work load" factor to ensure safe operation in all circumstances.

TechnicalData

See our website for full technical details

Identification	
Product code	AT300 TOW
Recommended load weight - Castors	6,600 lbs
Recommended load weight - Rails	26,500 lbs
Machine weight including battery	900 lbs
Drive type	Electric
Parking brake	Electromagnetic
Drive wheel type	Non Marking Rubber
Drive motor power	0.8 kW
Controller type	DC
Variable machine speed	0.1 km/h - 5 km/h
Ingress Protection	IP44
Maximum Push Force (N)	1,765
Maximum Pull Force (N)	2,217
Battery options	
Battery pack - sealed - interchangeable	73Ah 24V
Battery pack - lithium - fixed	79Ah 24V
Charging options	
Charger - external	15A 24V - 85V-265V
Charger - lithium - external	40A 24V - 85V-265V
Charger - internal	15A 24V - 85V-265V
Additional equipment	
Flashing safety light and motion bleeper	
Lithium battery	
Machine crawl coupling assist	
Fifth wheel	
Variable speed selector	
Battery protection system	
Wireless control handset	
Steering mode switch	
Male coupling options	
Coupling - male - pin	
Coupling - male - height adjustable tow ball - 50mm	
Coupling - male - adjustable towing arm	
Coupling - male - height adjustable box - small - horizontal	
Female coupling options	

Coupling - female - box

To arrange a demonstration, or for further information about our electric tug material handling solutions, please contact us

MasterMover Inc, 8041-J Arrowridge Boulevard, Charlotte, NC 28273, , USA

Telephone Sales: 980-263-2210 Email: sales@mastermover.com

Fax: Website: www.mastermover.com



AboutUs

Located in Charlotte, North Carolina, MasterMover is a business success story with customers all over the world.

Our products are relied upon by market leading organisations and global brands across a broad cross-section of industries including Aerospace, Automotive, Pharmaceutical, Retail and Healthcare.

